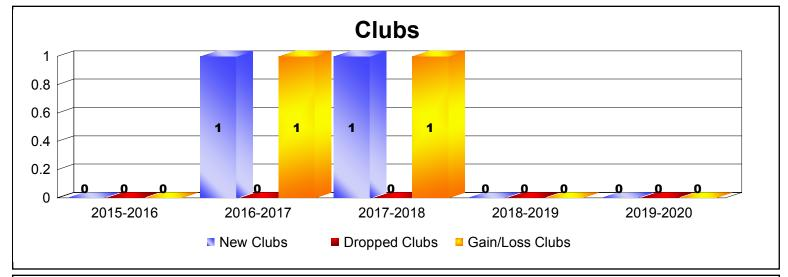
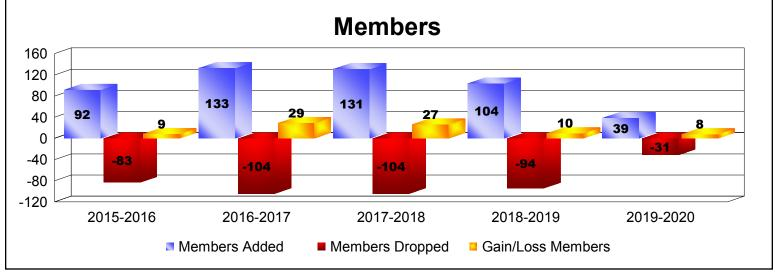
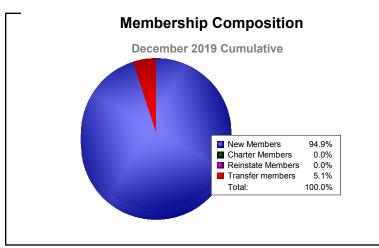
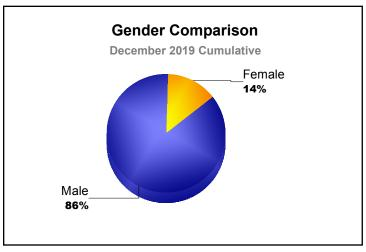
District 111BN As of December 2019 Cumulative

Year	New Clubs	Dropped Clubs	Gain/ Loss Clubs	New Members	Charter Members	Reinstate Members	Transfer Members	Total Member Added	Total Members Dropped	Gain/ Loss Members
2015-2016	0	0	0	81	0	2	9	92	-83	9
2016-2017	1	0	1	70	52	3	8	133	-104	29
2017-2018	1	0	1	100	20	1	10	131	-104	27
2018-2019	0	0	0	89	5	2	8	104	-94	10
2019-2020	0	0	0	37	0	0	2	39	-31	8
Average	0	0	0	75	15	2	7	100	-83	17









MBR0065 Page 1 of 1 1/6/2020 4:33:42AM